

brother

KE-430F Electronic direct drive lockstitch bar tacker

BE-438F

Electronic direct drive lockstitch button sewer

Stable thread tightening and thread trimmer when sewing from foundation to denim. High quality sewing will be realized at various materials. KE-430F gains high productivity as it's the world's fastest cycle time.

• Beautiful sewing and easy to adjust sewing functions

brother

- Stable sewing quality with Digital Tension
- Extremely low noise and vibration for operator-friendly sewing
- Overwhelmingly superior productivity with the world's fastest cycle time

000

- High energy saving
- Easy maintenance
- Clean sewing with semi-dry type
- User-friendly operation panel
- Environment-conscious



Beautiful Sewing and Easy to Adjust Sewing Functions

Ideal thread take-up for each, light and heavy materials

KE-430F Electronic direct drive

In addition to the recognized the stability of thread tightening for heavy materials, the best suitable thread take-up is newly added, which can be used from light materials to medium materials. It greatly improves sewing quality for light materials.

Less thread cast-off and bird nest at the sewing start

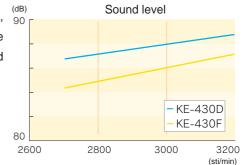
Newly added thread trimming function which cuts threads after the upper shaft is stopped can steady the thread end length. Improved nipper decreases thread cast-off and bird nest at the sewing start.

Digital Tension as a standard equipment

Digital Tension is equipped as standard so you can adjust the tension as appropriate for the material being sewn. No more rely on individual feel. It keeps tension evenly when operators change over, realizing stable sewing quality. Digital Tension is easily adjusted on the operation panel, which is useful for operators who are familiar with screwed-type adjustment. Changing the thread tension can be added on the sewing programs.

Extremely Low Noise and Vibration for Operator-Friendly Sewing

Optimal design for arm bed and rotational mechanism by computer analysis, optimal control for direct drive motor and feeding motor reduced sewing noise and vibration greatly. It helps reduce stress and fatigue of operators and supply operator-friendly environment.

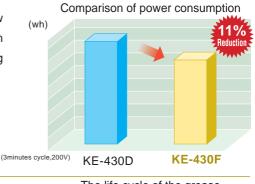


Overwhelmingly Superior Productivity with the World's Fastest Cycle Time

Since a direct drive system is used, KE-430F boasts the world's fastest sewing speed of 3,200 sti/min in shuttle rotation hook sewing machines. Since the work clamp lift amount can be set in two steps, it contributes to productivity enhancement.

High Energy Saving

Loss of power transmission is minimized by direct drive system. New Brother-developed motor successfully reduced the power consumption around 15% compared to the previous model. It exercises strong sewing with less energy.



Easy Maintenance

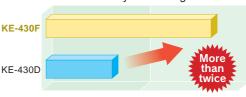
The life cycle of the grease has been extended by twice the rate compared to the previous model.

Applying grease at only two locations makes maintenance easier.





The life cycle of the grease



Clean Sewing with Semi-dry Type

All bar tacker and button attaching models are semi-dry type. They supply constant clean oil only to the rotary hook, there is no concern of oil staining. The direct drive system, having no belt shavings can keep products clean.

User-friendly Operation Panel

The operation panel is designed to be user-friendly and to improve the ease of operation.

NEW SD card slot

SD card slot is equipped on the operation panel as standard. Sewing patterns can be added and copied easily.

NEW Easy-setting Digital Tension

Digital Tension is easily set by the dedicated key. You can check the setting every time on the dedicated window.

Production counter

It can count how many articles are sewn up to 9999999.

Lower thread counter

If you use the bobbin thread counter to set the number of articles which can be sewn with the amount of bobbin thread available, you can stop the bobbin thread running out in the middle of sewing pattern.

Sewing start speed

Nine steps sewing start speed can be selected. It can select suitable speed for sewing materials, contributing to preventing the thread cast-off at sewing start.



Brother has established its original "Brother Green Label" for the products, in conformity with ISO 14021 and JIS Q14021. The KE-430F and BE-438F are certified as environment-conscious sewing machines according to the "Brother Green Label" standard.

The machines are compliant with the RoHS Directive*1. The use of the restricted substances such as lead, cadmium, hexavalent chromium is absolutely within the regulation values. Brother has been providing all its products in accordance with the RoHS Directive for all market areas (excluding machine tools).

*The RoHS Directive (the restriction of the use of certain hazardous substances in electrical and electronic equipment) came into effect in the EU in July 2006.



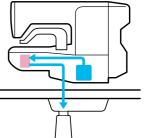
Program setting

Sewing patterns, X-scale, Y-scale, sewing speed and upper thread tension can be memorized as user programs. Program No.1-89(BE-438F:No.1-64) have been preset into the sewing machine. Up to 512 kinds of patterns can be added and all items can be set freely to program No. 200-999.

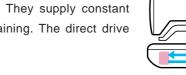
*The number of memorized patterns can be less than 512 depending on the number of stitches.



The industry's most efficient energy savings Reduction of noise at the usage environment A significant reduction of lubrication oil







Sewing Patterns list (KE-430F)

The sewing patterns shown below have been preset into the sewing machine and can be selected according to specifications.(Any sewing pattern is available as long as it is within the work clamp and feed plate in size.) Use the work clamp and feed plate that match the respective sewing pattern selected.

No.	Sewing pattern	No. of stitches	Length×Width (mm)	No.	Sewing pattern	No. of stitches	Length×Width (mm)	No.	Sewing pattern	No. of stitches	Length×Width (mm)
8	\$* \$\$ \$\$	21	7×2	5	Ĩ <mark>ŧţţţţţţţţţţţ</mark>	29	10×2	64 *1	∲ ⋩ୣ୵ୣୡୡୡୡ ୣ୷ୣ୷ୣ	30	16×2
68 *1	1/ **** *(22	7×2	67 *1	****** *	30	10×2	4	∲ ⋩ୣ୵ଡ଼ୡୢ୵ୡଡ଼ ୣ୰ୠୡ	31	16×2
20	M MMM U	28	7×2	13	MANANAN I	35	10×2	66 *1	∲ ⋩⋧⋧⋧⋧⋧⋧	32	16×2
71 *1	17 4444 4	29	7×2	69 *1	*****	36	10×2	1	¥ \\\\\\\\\\\\\\\ {	42	16×2
21	N MMM N	35	7×2	15	9 000000000000000000000000000000000000	42	10×2	65 *1	\$\$ \$\$\$\$\$\$\$\$\$\$\$\$\$ \$	43	16×2
72 *1	N HHHH N	36	7×2	70 *1	9 9	43	10×2	89		90	24×3

• For medium materials

• For heavy materials

No.	Sewing pattern	No. of stitches	Length×Width (mm)	No.	Sewing pattern	No. of stitches	Length×Width (mm)	No.	Sewing pattern	No. of stitches	Length×Width (mm)
6	1 4444444 4	30	16×3	3	% ^^^^^	35	20×3	17	14/////////////////////////////////////	42	24×3
80 *1	1 4~~~~~~ ~	31	16×3	63	\$ ******\ *{	35	20×3	83 *1	140000000000000000000000000000000000000	43	24×3
14	1 4444444 4	35	16×3	79 *1	% \^\^\^\	36	20×3	18	19 000000000000000000000000000000000000	56	24×3
81 *1	1 4444444 4	36	16×3	2	NAAAAAAAAAAAAAAA	42	20×3	84 *1	144444444444444444444444444444444444444	57	24×3
16	19 000000000 0	43	16×3	62	1 4444444444 4	42	20×3	19	1	64	24×3
82 *1	17 444444444 4	44	16×3	78 *1	17 77777777777 7	43	20×3	85 *1	T HINNIN MININ I	65	24×3

For knitted materials and foundation garments

No.	Sewing pattern	No. of stitches	Length×Width (mm)	No.	Sewing pattern	No. of stitches	Length×Width (mm)
22	¶, ~~	14	7×2	33 *2		15	8×2
75 *1	• ;	15	7×2	32 * ²	Ĭ ŶŢţ ŶŢŢĬ	22	8×2
9	¶^ }^ {	21	7×2	77*1*2	Ĭ ŶŢţŶŢ Ŷ	23	8×2
74 *1	•}^ } *******	22	7×2	7	٩ <u>٢</u>	28	8×2

Vertical zigzag stitching

Sewing pattern

No.

31*²

73^{%1}

76*1*2

No. of stitches Length×Width (mm)

8×2

8×2

8×2

28

29

29

*1 Use with the thread nipper device. *2 The sewing start and sewing end are in the middle of the pattern.

Ctraight har tooking	
Straight bar tacking	

No.	Sewing pattern	No. of stitches	Length×Width (mm)	No.	Sewing pattern	No. of stitches	Length×Width (mm)
10		21	10×0.3				
11		28	10×0.3	44		46	9×15
12		28	20×0.3				
23		35	25×0.3			70	
24		42	25×0.3	45			9×25
25		45	25×0.3				

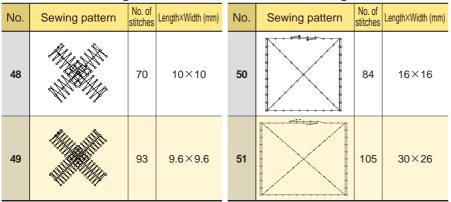
• Ve	ertical ba	r tack	ing					• Ve	ertical str	-		king			
No.	Sewing pattern	No. of stitches	Length×Width (mm)	No.	Sewing pattern	No. of stitches	Length×Width (mm)	No.	Sewing pattern	No. of stitches	Length×Width (mm)	No.	Sewing pattern	No. of stitches	Length×Width (mm)
26	MANA AN	28	3×10	41	MAAAAA	36	3×16	28		19	0.3×10	46		27	0.3×20
27		35	3×10	42	MANANA	44	3×20	29		21	0.3×10		.		
40	<u>}%^^^^^^</u>	32	3×16	43		68	3×24	30		28	0.3×10	47		44	0.3×25

• Crescent bar tacking

No.	Sewing pattern	No. of stitches	Length×Width (mm)	No.	Sewing pattern	No. of stitches	Length×Width (mm)	No.	Sewing pattern	No. of stitches	Length×Width (mm)
34		35	12×7	36	WINNINN	57	7×12	38	WWWWWW	53	7×10
35		58	12×7	37	MINIMIM	57	7×12	39	MINIM	53	7×10

• Crossed stitching

Crossed tacking



• L-pattern tacking

No.	Sewing pattern	No. of stitches	Length×Width (mm)	No.	Sewing pattern	No. of stitches	Length×Width (mm)
52		60	11.3×11.2	54		78	15.3×15.2
53	JANNA ANA ANA ANA ANA ANA ANA ANA ANA AN	60	11.3×11.2	55		78	15.3×15.2

KE-430F Electronic direct drive lockstitch bar tacker

• Circular stitching

No.	Sewing pattern	No. of stitches	Length×Width (mm)	No.	Sewing pattern	No. of stitches	Length×Width (mm)	No.	Sewing pattern	No. of stitches	Length×Width (mm)
56		106	9×9	58		127	9×9	60		114	10×10
57		116	9×9	59		104	10×10	61		124	10×10

• For eyelet buttonhole

Nc	. Sewing pattern	No. of stitches	Length×Width (mm)	No.	Sewing pattern	No. of stitches	Length×Width (mm)	No.	Sewing pattern	No. of stitches	Length×Width (mm)
86	Ĭŧţŧţ	21	6×2	87	Å M M	28	6×2	88		35	6×2

If you want to sew a sewing pattern other than standard sewing patterns, you can create your original pattern using the PS-3000. Consult with your local Brother sales Office for details.

Peripheral equipment and Option

Sewing data programming software PS-300B



With the KE-430F, sewing can be done using sewing patterns other than preset ones. PS-300B is software for creating sewing patterns on a personal computer.

Double-pedal foot switch

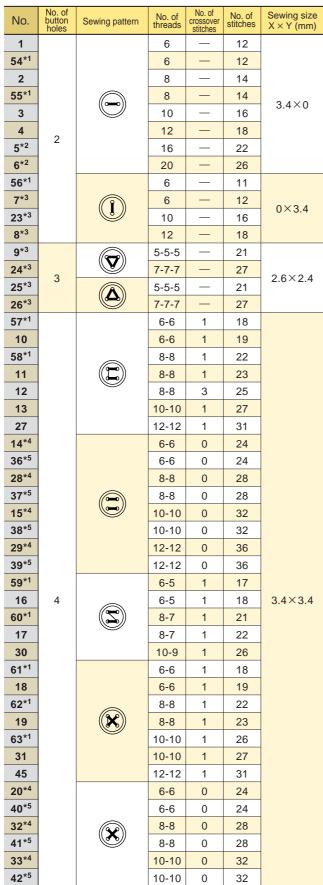


The right and left pedals are provided for separated operation functions. This allows even more precise positioning of materials.

Sewing Patterns list(BE-438F)

The sewing patterns shown below have been preset into the sewing machine. Any sewing pattern can be selected as long as the needle will drop down into the holes of the buttons.

When sewing patterns that do not have crossover stitches, the thread is trimmed after sewing of one side is completed, and then the other side is sewn.



No.	No. of button holes	Sewing pattern	No. of threads	No. of crossover stitches	No. of stitches	Sewing size $X \times Y$ (mm)			
64 *1			6-6	1	18	3.4×3.4			
21 *3			6-6	1	19				
34 *3			10-10	1	27				
22 * ^{3*4}						6-6	0	24	0.4×0.4
43 * ^{3*5}			6-6	0	24	2.4×3.4			
35 * ^{3*4}	4		10-10	0	32				
44 ^{*3*5}			10-10	0	32				
46			6-7	1	19				
47					8-9	1	23	3.4×3.4	
48			10-11	1	27	3.4 ^ 3.4			
49			12-13	1	31				

*1 Use for buttons with small holes.

*2 Check that the diameter of the holes in the buttons is 2 mm or greater before using the programs.

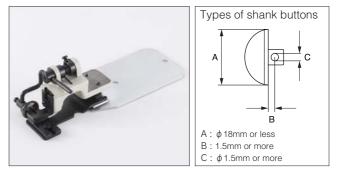
*3 Do not use the button lifter spring.

*4 When sewing of one side is completed, the button clamp rises and the thread is trimmed. To finish sewing, press the foot switch until sewing of the other side starts, or press the foot switch again after sewing of the other side is completed.

*5 When sewing of one side is completed, the thread will be trimmed without the button clamp rising, and then the other side will be sewn.

Options

Shank device



Shank button

No.	Sewing pattern	No. of threads	No. of stitches	Sewing size $X \times Y$ (mm)
50		6	12	
51		8	14	3.4×0
52		10	16	5.4×0
53		12	18	

When sewing this program, use a sewing speed of 1600 sti/min or less.

Specifications

BE-438F

3 Medium materials 5 Heavy materials Κ Knitted materials F Foundation garments

KE-430F-0









	KE-430F-03	KE-430F-05	KE-430F-0K	KE-430F-0F	BE-438F	
Application	Medium materials	Heavy materials	Knitted materials	Foundation garments	Button attaching	
Stitch formation	Single needle lock stitch					
Max. sewing speed	3,200sti/min				2,700sti/min	
Sewing area(X-Y)	Max. 40 x 30mm				Max. 6.4 x 6.4mm	
Dimensions of buttons that can be sewn	—				Outer diameter of button 8 - 30mm*1	
Feed mechanism	Y— $ heta$ intermittent feed mechanism(pulse-motor driven mechanism)					
Stitch length	0.05~12.7mm				0.05~6.4mm	
No. of stitches	Variable(Refer to "Program List" for details on the number of stitches for sewing patterns that are already preset.)					
Max. No. of stitches	5,000stitches/pattern					
Work clamp lifter	Pulse motor drive system					
Work clamp height	17mm Max.				13mm Max.	
Button clamp height	1711111 Max.					
Rotary hook	Shuttle hook(double shuttle hook, optional)				Shuttle hook	
Digital tension	Standard equipment					
Thread wiper	Standard equipment					
Thread trimmer	Standard equipment					
Thread nipper	-3,-K,-F:Standard equipment					
Data storage method	Flash memory (Any sewing pattern can be added using SD card)					
External data storage method	SD card *2					
No. of cycle programs	30 cycle(50 programs for each cycle)					
No. of stored data	89 sewing patterns are set already				64 sewing pattern are set already	
	(Up to 512 patterns can be added. Total number of stitches of stored data which can be added is within 500,000.*3)					
Motor	AC servo motor 550W(Direct Drive)					
Weight	Machine head:Approx.58kg, Operation panel: Approx 0.4kg					
troight	Control box:Approx.9kg					
Power supply	Single-phase 110V/220V/230V 3-phase 220V/380V/400V 400VA					

*1 Use the optional button clamp B(S03634-101) for diameters of 20 mm or greater.
*2 Available incapacities up to 2GB. No guarantees of operation can be given for any media.
*3 The number of sewing patterns and the number of stitches that can be recorded will vary depending on the number of stitches in each sewing pattern.

CHINA

ASIA

HONG KONG

EUROPE AFRICA, MIDDLE EAST

AMERICAS

BROTHER (CHINA) LTD.

http://www.brother-cn.net/

http://www.brother.com.hk/

http://www.brother.com.sg/

http://www.brother-ism.com/

http://www.brother-usa.com/

BROTHER INTERNATIONAL (HK) LTD.

BROTHER INTERNATIONAL SINGAPORE PTE LTD.

BROTHER INTERNATIONAL CORPORATION

BROTHER INTERNATIONALE INDUSTRIEMASCHINEN G. m. b. H. +49-2822-6090

RoHS Compliant

KE-430F/BE-438F are compliant with the RoHS Directive (the restriction of the use of certain hazardous substances in electrical and electronic equipment) which came into effect in the EU in July 2006.

+86-21-3133-2101

+852-3589-9040

+65-6536-8891

+1-908-704-1700

Product specifications are subject to change for improvement without notice. Please read instruction manual before using the machine for safety operation.

brother

BROTHER INDUSTRIES, LTD.

1-5, Kitajizoyama, Noda-cho, Kariya-shi, Aichi 448-0803, Japan. Phone: 81-566-95-0088 Fax: 81-566-25-3721 http://www.brother.com/



es. Ltd. Ma Kariva and Minato plants acquired ISO 9001 and 14001 certifications

To preserve the environment, this catalog was printed on ECF paper (Elemental Chlorine-Free) and using SOY INK.